

# **EW-550**

Shipped in bulk(500pcs/Bag)

EW-550 is composed of a Ultra-high sensitive InSb Hall element and a signal processing IC chip in a package.

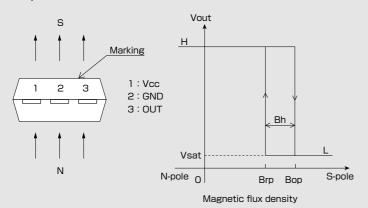
Unipolar Hall Effect Switch Supply Voltage 4.5~18V


Hall Element Continuous Excitation Low Sensitivity Bop:10mT Output
Open Collector

SIP

Notice: It is requested to read and accept "IMPORTANT NOTICE" written on the back of the front cover of this catalogue.

#### Operational Characteristics



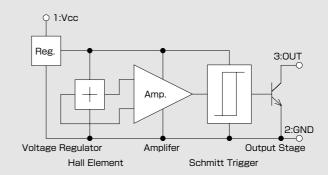


### ● Absolute Maximum Ratings (Ta=25°C)

Item	Symbol	Limit	Unit	
Supply Voltage	V <sub>CC</sub>	18**	V	
Output H Voltage	V <sub>o(off)</sub>	V <sub>cc</sub>	V	
Output L Current	Isink	15	mA	
Operating Temperature Range	Topr	−20 ~ 115	°C	
Storage Temperature Range	Tstg	−40 ~ 125	°C	

 $(\textcolor{red}{*})\, \textbf{Please refer to Supply Voltage Derating Curve}.$ 

## ●Functional Block Diagram



## ● Magnetic and Electrical Characteristics (Ta=25°C)

Item	Symbol	Conditions	Min.	Тур.	Max.	Unit
Supply Voltage	V <sub>CC</sub>		4.5	12	18	٧
Operating Point	B <sub>OP</sub>	V <sub>CC</sub> =12V			20	mT
Release Point	B <sub>rp</sub>	V <sub>CC</sub> =12V	5			mT
Hysteresis	Bh	V <sub>CC</sub> =12V	1.5			mT
Output Saturation Voltage	V <sub>sat</sub>	V <sub>CC</sub> =12V,OUT"L",I <sub>Sink</sub> =10mA			0.4	V
Output Leakage Current	I <sub>leak</sub>	V <sub>CC</sub> =12V,OUT"H",V <sub>Out</sub> =12V			1	μΑ
Supply Current	$I_{CC}$	V <sub>CC</sub> =12V,OUT"H"			8	mA

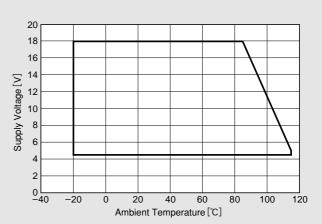
1 [mT] =10 [Gauss]

•Please be aware that our products are not intended for use in life support equipment, devices, or systems. Use of our products in such applications requires the advance written approval of our sales staff.

Certain applications using semiconductor devices may involve potential risks of personal injury, property damage, or loss of life. In order to minimize these risks, adequate design and operating safeguards should be provided by the customer to minimize inherent or procedural hazards. Inclusion of our products in such applications is understood to be fully at the risk of the customer using our devices or systems.

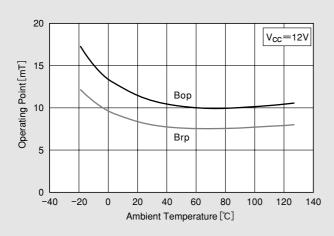
# ●Package (Unit:mm) 1.5±0.2 4.5±0.1 Sensor Center 09 +0.2 4.0 -0.1 S-pole 0.10 ci e ດນ໌ ະ 0.6 Max. 12.5 1.27 1.27 0.3 Marking 1:Vcc 2:GND 3:0UT

## Supply Voltage

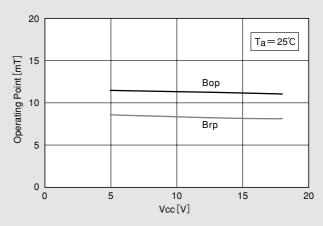


The sensor center is located within the  $\phi$ 0.3mm circle.

## ●Temparature Dependence of Bop. Brp



# Supply Voltage Dependence of Bop. Brp



С

q

### IMPORTANT NOTICE -

These products and their specifications are subject to change without notice. When you consider any use or application of these products, please make inquiries the sales office of Asahi Kasei Microdevices Corporation (AKM) or authorized distributors as to current status of the products.

AKM assumes no liability for infringement of any patent, intellectual property, or other rights in the application or use of any information contained herein. Any export of these products, or devices or systems containing them, may require an export license or other official approval under the law and regulations of the country of export pertaining to customs and tariffs, currency

exchange, or strategic materials.

AKM products are neither intended nor authorized for use as critical components<sub>Note1)</sub> in any safety, life support, or other hazard related device or system<sub>Note2)</sub>, and AKM assumes no responsibility for such use, except for the use approved with the express written consent by Representative Director of

AKM. As used here:

Note1) A critical component is one whose failure to function or perform may reasonably be expected to result, whether directly or indirectly, in the loss of the safety or effectiveness of the device or system containing it, and which must therefore meet very high standards of performance and

reliability.
Note2) A hazard related device or system is one designed or intended for note applications in medicine,

life support or maintenance of safety or for applications in medicine, aerospace, nuclear energy, or other fields, in which its failure to function or perform may reasonably be expected to result in loss of life or in significant injury or damage to person or property.

It is the responsibility of the buyer or distributor of AKM products, who distributes, disposes of, or otherwise places the product with a third party, to notify such third party in advance of the above content and conditions, and the buyer or distributor agrees to assume any and all responsibility and liability for buyer or distributor agrees to assume any and all responsibility and liability for and hold AKM harmless from any and all claims arising from the use of said product in the absence of such notification.